

## **Limitless SRS QA**

### 3D dosimetry

Encephalon 3D phantom enables high spatial resolution and real-3D dosimetry, in a specific patient-derived anatomy. The 3D evaluation of the spatial accuracy reveals any minor uncertainties even in the most demanding plans, such as peripheral multiple metastases cases, making the Encephalon 3D an excellent margin-strategy decision tool.

#### **End-to-End QA**

Encephalon 3D is a single-use head phantom 3D-printed with bone equivalent material, replicating the specific patient's anatomy. The brain area is filled with 3D polymer gel dosimeter as a tissue equivalent, giving to the end-user the ability to gain a real-3D map of the delivered dose. Encephalon 3D is treated as it is the real patient, checking the whole SRS process, from imaging and planning to positioning, IGRT and treatment delivery. Commissioning and periodic QA of the SRS platform is achieved through an in-depth multi-level validation.

#### **SRS** confidence

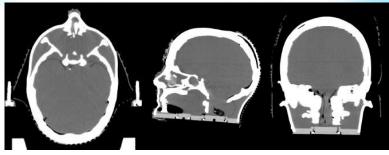
A unique solution for boosting the SRS program at your clinic by adapting cutting-edge technology. Full exploitation of the system capabilities through data-driven decisions.

- www.rt-safe.com
- o info@rt-safe.com
- tel: +30 210 7563691
- O 48 Artotinis Street, 11633, Athens, Greece




# **Encephalon 3D**

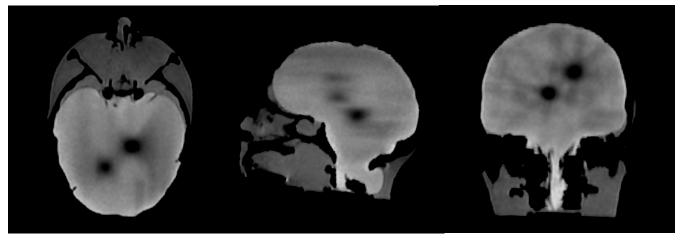
Limitless SRS



Axial, sagittal & coronal CT images of the phantom.



Fused coronal and sagittal CT images of the real patient (grayscale) and the phantom (green).



Axial, sagittal & coronal post-irradiation MR images of the phantom.

# **Specifications**

#### # MODEL INCLUDES

QTY	DESCRIPTION
1	3D printed Head Phantom based on real patient's anonymized CT dataset
1	3D Gel dosimeter with an extended dose range (up to 30 Gy) and a high spatial resolution (of ~1mm³)
1	Dosimetric analysis report with multi-level comparison between gel and TPS dose distributions
1	User Manual
1	12 man-hours remote support